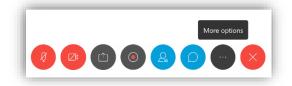


Chat communications from a WebEx meeting or presentation can be saved using the Notes feature in WebEx. Notes can then be saved to the host's computer system in a Notepad file.

Follow these Steps

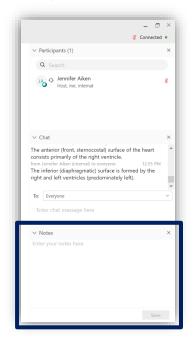
- 1. Before ending the meeting, the host opens the Notes Section:
 - a. Click the More options button (elipsys) on the Control Panel.



b. Click the Notes icon.

No	tes o o n
Ø	Lock meeting
8	Invite and remind
Ō	Copy meeting link
C	Audio connection
	Speaker, microphone, and camera
2	Connect to a device
_	

c. Notes opens at the bottom of the screen (below the Chat section).





- 2. Transfer the text from Chat to Notes:
 - a. Right-click on the Chat box and click Select All.




b. The entire chat box will be highlighted in blue. Right-click again and select Copy.

	the right ventricle.	
		55 PM
ору	predominately left).	
elect A <u>l</u> l		~
t messag	e here	
	opy elect All	рру

- 3. Transfer the text to the Notes section:
 - a. In the Notes section, right-click and select Paste.



4. The copied text will appear in the notes. Click Save.



5. The Save window opens on your screen. Select location and name for the file.

14×20	Coco Webes, Krealings		Save in:	E Desktop	- · · · · · · · · · · · · · · · · · · ·	
Anne Anne Anne Anne Anne Anne Anne Anne	The set of the se	E Saraar + v Debourde(7) z G Lawn G Lawn But recenter a	Quick access	box Box	OneDrive	
er Franken General Politics	d me d ord pjoin	COL Postar and the descent of the descent	Desktop	Jennifer Aitke	n 🤤 This PC	
		 2. Spice * 4. Barrow 2. Barrow 2. Barrow 2. Barrow 2. Barrow 2. Barrow 2. Barrow 3. Barrow 4. Barro	This PC	Box Shortcut 1.28 KB	4	
		the same of perturbation of the same of the trace constant individual of the descended trans. Another Arises (some is) an example in their individual and an arises of the same of the algorithm of the constant is (some one and get the algorithm of the constant is (some one and get the descended is (some one descended is (some one and get the des	Network			
				File name: Web	ex Meeting Notes 6-2-20	▼ Sa

6. The notes is now saved as a notepad file.

